Missouri Gaming Commission

Annual Report 2012



The Missouri Gaming Commission will regulate charitable and commercial gaming in a manner which promotes a positive impact on the State and ensures the integrity of the industry.

MGC Mission Statement

Visit Us At: http://www.mgc.dps.mo.gov http://www.showmegaming.com



Table of Contents

Message from the Chairman	4
Message from the Executive Director	5
Commissioners	6
Money to Worthy Causes	8
Report on Competitiveness	9
Economic Impact	0
Fund Balance Report	1
Charitable Gaming	2
Missouri State Highway Patrol	.3
FY 2012 Operation Results	
Ameristar Casino Kansas City1	4
Ameristar Casino St. Charles	5
Argosy Riverside Casino1	6
Harrah's Maryland Heights1	7
Harrah's North Kansas City1	.8
Isle of Capri – Boonville	9
Isle of Capri – Kansas City	20
Lady Luck of Caruthersville	21
Lumière Place	22
River City Casino	23
Mark Twain Casino	24
St. Jo Frontier Casino	25
Fiscal Year 2012 Project Summary	26



Message from the Chairman



My first few months as Chairman of the Missouri Gaming Commission have been informative and enlightening. My term as a Commissioner began April 30th of 2010. During this time I have recognized Missouri Gaming Commissioners to be dedicated professionals who willingly volunteer their time to the oversight and regulation of Missouri's riverboat gaming casinos and charitable bingo, all the while keeping the best interests of the people of the State of Missouri in mind.

Missouri Gaming Commission staff compiles an annual report each year which encompasses the Commission's activities and provides a snapshot of the casinos impact in Missouri over the past fiscal year. FY 2012 has been a productive year for the MGC.

This past fiscal year Missouri Gaming Commissioners voted to approve a major change to the Disassociated Persons List. The Disassociated Persons List, or DAP List, is a voluntary self- exclusion program, which was

the first of its kind in the nation. The DAP list allows those who believe they have a gambling problem to sign up to bar themselves from Missouri's riverboat gaming casinos. Once on the DAP list an individual may be arrested for Class A misdemeanor trespass if found on the casino gaming floor. Until March 31st of this year the ban was lifetime. Many letters and comments have been received over the years requesting a shorter period of exclusion. MGC now allows those people on the DAP List to petition the commission to remove their name if they have been on the list for five years or longer. However, there is only one time in which you can remove yourself from the list. If you choose to sign up again, it will be for life. Of the approximately 16,000 people on the list, about 2,500 individuals asked to have their names removed from this voluntary ban. This five- year exclusion option has also been appealing to those who have been intimidated by a lifetime- only exclusion. In all, it was an important change, and representative of why we review our rules and regulations year after year.

Looking forward, Missouri Gaming Commission staff is anticipating the opening of the Isle of Capri Cape Girardeau riverboat gaming casino in the fall of 2012. This 135 million dollar facility will bring approximately 525 jobs to Cape Girardeau. Tax revenues generated from this facility will provide money to the City of Cape Girardeau, money to the State for education, and funds to worthy causes such as the Veterans Commission Capital Improvement Trust Fund, the Missouri National Guard Trust Fund, the Missouri Guarantee/ Access Missouri Financial Assistance Fund, and the Compulsive Gamblers Fund. If you're interested in how each home dock city and county spends their revenue from riverboat casino gambling you can see it in this report.

I hope you find this year's annual report to be a comprehensive guide to riverboat gambling and charitable bingo in Missouri.



Message from the Executive Director



This past year Missouri Gaming Commission staff worked steadily to oversee the construction of the Isle of Capri Cape Girardeau, and to strengthen our minority and women business enterprises program, and update the Disassociated Persons List. We also continued the day-to-day work of regulating the State's 12 riverboat gaming casinos, and charitable bingo licensees.

Another critical aspect of our operation is to monitor tax collections. In FY 2012 MGC oversaw collections of nearly 377 million dollars in tax receipts for education. We also monitored the collection of the two dollar per two hour admission fee of which garnered over 103 million dollars for the State and home dock cities/counties. In review, the State's east side riverboat gaming casinos saw growth. The State's west side operated at a loss in part due to flooding in St. Joseph, and the opening of Penn National's Hollywood Casino, in Kansas City, Kansas which directly impacted its sister property the cour monthly financial numbers on our website at www.mgc.dos.mo.gov.

Argosy in Riverside. You can view our monthly financial numbers on our website at <u>www.mgc.dps.mo.gov</u>.

MGC has been busy monitoring the building of the Isle of Capri Cape Girardeau. Staff has been onsite for each phase of the construction. We will be there on opening day this fall. MGC continues to work with Missouri State Highway Patrol gaming agents to prepare for this new property. We are grateful for their assistance. Each riverboat gaming casino houses an MGC office. Cape Girardeau will have an office staffed by both MGC and MSHP gaming agents to enforce the rules and regulations as we do at all riverboat casinos. This riverboat gaming casino marks the 13th and last available license. In 2008, the voters of Missouri, through the passage of Proposition A, capped the number of riverboat gaming casinos in the State at 13.

MGC requires each applicant for a Class A license, or renewal of that license, to operate an excursion gambling boat to provide an affirmative action plan which has as its goal the use of best efforts to achieve maximum employment of minorities and maximum participation in the procurement of contractual purchases of goods and services. Our MBE/WBE audit program serves as a conduit between riverboat gaming casinos and those companies which serve this industry, by providing information and resources to assist industry in the employment of minority and women business enterprises. We monitor hiring practices, and employment numbers. Our newly developed MBE/WBE auditing program is aimed at best practices and is becoming a model for other MBE/WBE programs.

We will continue to set goals at the Missouri Gaming Commission to accommodate rapidly changing technologies and balance our regulatory duties. Reviewing FY 2012 I am pleased with our progress and look forward to the direction we are headed into FY 2013.



Commissioners

Dr. Barrett Hatches, Chairman (June to Present)



Dr. Barrett Hatches (Kansas City) is the owner of Hatches Consulting, LLC, and the president and principal owner of BHMM Energy Services. Dr. Hatches is a 1977 graduate of Jackson State University, a 1995 graduate of Webster University with a Masters of Arts in Management and a 2009 graduate of Jackson State University with a Ph.D. in Urban Leadership and Higher Education. Dr. Hatches serves as Chairman of the Board for the Full Employment Council. In addition, he serves on the boards of the Urban League of Greater Kansas City, Kansas City Hospice, and the Missouri Primary Care Association.

James L. Mathewson, Chairman (July to May)



Jim Mathewson (Sedalia) was born and raised in Warsaw, Missouri. A veteran of the U.S. Army, he was first elected to serve in the Missouri House of Representatives in 1974, and was re-elected to the House twice. In 1980 he was elected as a State Senator and served for twenty-four years. He served eight years as President Pro Tem of the Senate. Jim Mathewson has received many honors including the "Friends of Education Award" from the Missouri School Boards Association. He is the past owner of National Valuation Services in Sedalia, Springfield and Independence, and the past president of Mathewson Broadcasting. He is active in the community and an avid sportsman.

Suzanne Bocell Bradley



Suzanne Bocell Bradley (St. Joseph) is an attorney with Polsinelli Shughart, P.C. Mrs. Bradley holds a bachelor's degree in education from the University of Kansas and a Juris Doctorate from the University of Missouri-Kansas City. Her experience includes a diversified general practice with an emphasis in wills and trusts, real estate and family matters. She has practiced law in Missouri since 1976 and served as a Substitute Municipal Judge for over 20 years. Mrs. Bradley is a member of the Missouri Bar Board of Governors and a number of civic organizations.



Darryl T. Jones



Darryl T. Jones (St. Louis) was formerly employed by Southwestern Bell Telephone Company for 15 years as a planning and design engineer and later as a financial analyst. Mr. Jones formed his own foodservice management company known as TRI-TEC, Inc. Over the past 10 years he has strategically formed joint-venture partnerships with some of the giants of the foodservice industry including Levy Restaurants in operating the foodservice at America's Center, HMSHost in operating the foodservice for Lambert International Airport, and Aramark in operating foodservice at St. Louis Correctional facilities. He serves as Trustee with Fontbonne University and is on the Board of Directors of St. John's Mercy Foundation. Jones also serves on the Board of Directors of Our Little Haven and on the Advisory Committee of Missouri Jesuit Provincial Investment Committee.

Jack Merritt



Jack Merritt (Republic) is former Greene County Sheriff. During his two terms as sheriff, he obtained grants to fund mobile data terminals in all patrol vehicles, and grants to enhance DWI enforcement in Greene County. Jack Merritt is a former member of the Missouri State Highway Patrol, achieving the rank of Captain and retiring after 27 years. He has also been employed by the Missouri Attorney General's Office as a Consumer Fraud Investigator. Jack Merritt has served on boards for the United Way, the Victim's Center, Family Violence Center, and the Child Advocacy Center.



Money to Worthy Causes



Missouri Gaming Commission									
	Summary of Fund Transfers from Gaming Commission Fund								
 1.7 7	Veterans Commission Capital		Mo College Guarantee / Access	Early Childhood Development,					
Fiscal Year of	Improvement Trust	Missouri National	Missouri Financial	Education and Care	Compulsive	T . (.] .			
Transfer	Fund	Guard Trust Fund	Assistance Fund	Fund	Gamblers Fund	Totals			
FY 1994/1995	\$8,408,536.13					\$8,408,536.13			
FY 1996	\$23,487,182.59					\$23,487,182.59			
FY 1997	\$30,388,830.54					\$30,388,830.54			
FY 1998	\$35,905,493.46					\$35,905,493.46			
FY 1999	\$3,000,000.00	\$3,000,000.00	\$4,500,000.00	\$30,237,763.51		\$40,737,763.51			
FY 2000	\$3,000,000.00	\$3,000,000.00	\$4,500,000.00	\$34,217,803.75		\$44,717,803.75			
FY 2001	\$3,000,000.00	\$3,000,000.00	\$4,500,000.00	\$30,691,290.20	\$46,612.00	\$41,237,902.20			
FY 2002	\$3,000,000.00	\$3,000,000.00	\$4,500,000.00	\$31,266,433.92	\$398,074.00	\$42,164,507.92			
FY 2003	\$3,000,000.00	\$3,000,000.00	\$4,500,000.00	\$33,947,613.45	\$489,850.00	\$44,937,463.45			
FY 2004	\$6,000,000.00	\$4,000,000.00	\$5,000,000.00	\$30,320,589.96	\$489,850.00	\$45,810,439.96			
FY 2005	\$6,000,000.00	\$4,000,000.00	\$5,000,000.00	\$30,969,773.54	\$489,850.00	\$46,459,623.54			
FY 2006	\$6,000,000.00	\$4,000,000.00	\$5,000,000.00	\$31,449,559.64	\$143,668.48	\$46,593,228.12			
FY 2007	\$6,000,000.00	\$4,000,000.00	\$5,000,000.00	\$27,513,142.50	\$296,081.66	\$42,809,224.16			
FY 2008	\$6,000,000.00	\$4,000,000.00	\$5,000,000.00	\$26,158,125.21	\$504,438.31	\$41,662,563.52			
FY 2009	\$6,000,000.00	\$4,000,000.00	\$5,000,000.00	\$30,146,510.30	\$522,323.49	\$45,668,833.79			
FY 2010	\$6,000,000.00	\$4,000,000.00	\$5,000,000.00	\$30,187,344.07	\$449,829.88	\$45,637,173.95			
FY 2011	\$6,600,000.00	\$4,000,000.00	\$5,000,000.00	\$30,602,202.47	\$297,683.81	\$46,499,886.28			
FY 2012	\$6,000,000.00	\$4,000,000.00	\$5,000,000.00	\$28,167,184.85	\$70,000.00	\$43,237,184.85			
Totals	\$167,790,042.72	\$51,000,000.00	\$67,500,000.00	\$425,875,337.37	\$4,198,261.63	\$716,363,641.72			



Report on Competitiveness

	Commercial Gaming	
	Graduated tax rate from 15% to 50% of gross gaming revenue, \$2 to \$3 admissions tax Net Effective Tax Rate Consumer spending on Commercial Casino Gaming Calendar Year 2011	10 Casinos 33.14% \$1.477 billion
	Commercial Gaming Graduated tax rate from 15% to 40% of gross gaming revenue; \$3 per patron admissions tax At racinos the gradutated slot tax is from 25% to 35% of gross gaming revenue Net Effective Tax Rate Consumer Spending on Commercial Casino Gaming Calendar Year 2011 *(11 riverboat or land-based, 2 racetracks)	13 Casinos* 31.11% \$2.721 billion
	Commercial Gaming Graduated tax rate with a maximum of up to 22% on gross gaming revenue at riverboats and land- based casinos and up to 24% at racetracks with slots and table games Net Effective Tax Rate Consumer Spending on Commercial Casino Gaming Calendar Year 2011 Native American Gaming *(15 riverboat or land-based, 3 racetracks)	18 Casinos* 22.58% \$1.424 billion 1-Class II
	Commercial Gaming 22% state tax; 3% local government tax; 2% tax to fund problem gambling treatment Net Effective Tax Rate Consumer spending on Commercial Casino Gaming Calendar Year 2011 Native American Gaming	2 Casinos 26.98% \$48.48 million 4-Class II and III
	Commercial Gaming Graduated tax of 8% on gaming revenues; up to 4% additional tax on gaming revenues may be imposed by local governments Net Effective Tax Rate Consumer Spending on Commercial Casino Gaming Calendar Year 2011 Native American Gaming	30 Casinos 12.26% \$2.239 billion 3-Class II
	Racetrack Casinos (Graduated state tax from 10-30% on gross gaming revenue; 9% tax to state racing commission, varying payments to horsemen, breeders and purses depending on track gaming revenues) Consumer Spending on Commercial Casino Gaming Calendar Year 2011 Native American Gaming	2 Racinos-Class III \$106.23 million 114-Class II and III
All data compared	on calendar year basis. Source: American Gaming Association State of the States 2012	

MISSOURI COMPETITIVENESS

Commercial Gaming -- 12 casinos

21% tax on gross gaming revenue

(90%/10% split - State/home dock community respectively)

\$2 per patron admission fee, per excursion, split between home dock community and the state

Net Effective Tax Rate Commercial Casinos -- 26.86%

Missouri ranked #7 in total state tax gaming revenues (reflecting a 0.3 decrease over the prior calendar year)

Missouri ranked #7 in consumer spending on commercial casino gaming with \$1.81 billion AGR for Calendar Year 2011 (reflecting a 1.1 increase over the prior calendar year)

St. Louis, Mo/Illinois is listed as #6 in the top 20 U.S. Casino Markets Calendar Year 2011, with \$1.114 billion AGR

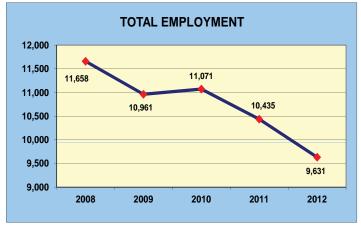
Kansas City, Mo is listed as # 11 in the top U.S. Casino Markets Calendar Year 2011, with \$741.39 million AGR (Includes St. Joseph)



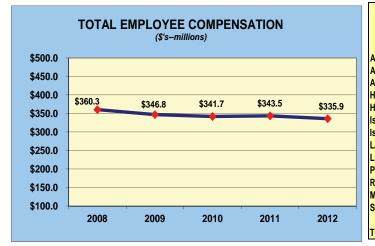
Economic Impact

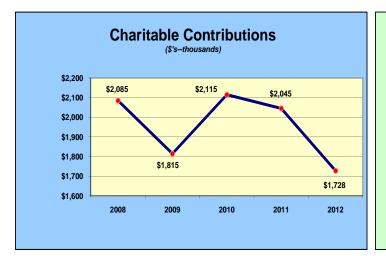
In FY 2012, Missouri casinos:

- Employed **9,631** people
- Paid Wages of \$335.9 million
- Contributed \$376.9 million in direct gaming taxes to state and local home-dock governments
- Contributed **\$103 million** in total state admission fees to special state funds and home-dock governments
- Earned **\$1.795 billion** in gross gaming revenue
- Paid total real estate and sales taxes of \$52.6 million, for a combined total of gaming and other taxes of \$532.9 million
- > Invested a total of \$3.6 billion in capital investments to date

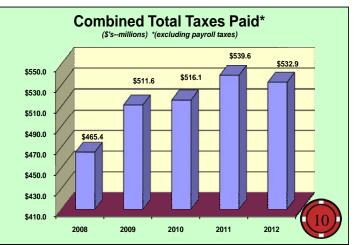


TOTAL EMPLOYMENT								
CASINO	2008	2009	2010	2011	2012			
Ameristar Kansas City	1,606	1,948	1,295	1,318	1,153			
Ameristar St. Charles	2,030	1,636	1,685	1,564	1,443			
Argosy	1,055	1,019	982	946	826			
Harrah's Maryland Heights	1,832	1,616	1,476	1,349	1,255			
Harrah's North Kansas City	1,441	1,261	1,180	1,061	973			
Isle of Capri - Boonville	574	540	520	493	491			
Isle of Capri - Kansas City	520	506	433	485	425			
Lady Luck of Caruthersville	258	326	309	312	311			
Lumière Place	1,399	1,343	1,299	1,346	1,290			
President	405	239	207					
River City			1,167	979	965			
Mark Twain	237	243	238	311	233			
St. Jo Frontier	301	284	280	271	266			
TOTAL EMPLOYMENT	11,658	10,961	11,071	10,435	9,631			





TOTAL EMPLOYEE COMPENSATION									
CASINO		2008		2009		2010		2011	2012
Ameristar Kansas City	\$	56.1	\$	50.3	\$	43.4	\$	42.2	\$ 41.0
Ameristar St. Charles	\$	62.1	\$	57.9	\$	52.9	\$	51.0	\$ 49.5
Argosy	\$	36.4	\$	37.0	\$	37.9	\$	36.6	\$ 35.1
Harrah's Maryland Heights	\$	60.5	\$	52.5	\$	50.2	\$	47.6	\$ 45.2
Harrah's North Kansas City	\$	49.2	\$	44.1	\$	41.1	\$	38.4	\$ 37.6
sle of Capri - Boonville	\$	16.8	\$	14.9	\$	14.9	\$	13.9	\$ 13.8
sle of Capri - Kansas City	\$	19.8	\$	19.5	\$	17.0	\$	18.9	\$ 18.9
Lady Luck of Caruthersville	\$	8.5	\$	8.9	\$	9.5	\$	8.9	\$ 9.6
Lumière Place	\$	22.2	\$	36.3	\$	41.0	\$	40.6	\$ 41.3
President	\$	15.0	\$	10.8	\$	8.3			
River City					\$	12.3	\$	31.6	\$ 30.9
Mark Twain	\$	5.8	\$	6.5	\$	5.7	\$	5.5	\$ 5.4
St. Jo Frontier	\$	7.9	\$	8.1	\$	7.5	\$	8.3	\$ 7.6
FOTAL EMPLOYEE COMPENSATION	\$	360.3	\$	346.8	\$	341.7	\$	343.5	\$ 335.9



Missouri Gaming Commission Fund Balance Report Revenue from Cash Receipts Fiscal Year 2012 as of June 30, 2012

Beginning Balance

\$1,427,621.97

Revenue		Gaming Commission Expenses	
License Fees		Salaries	\$12,153,018.16
Gaming License Application Fee	\$435,000.00	Fringe Benefits	\$7,891,697.29
Bingo License Fee	\$24,930.00	Travel In-State	\$92,767.16
Bingo Hall Provider License	\$5,800.00	Travel Out-of-State	\$105,737.10
Bingo Supplier License	\$2,000.00	Fuel & Utilities	\$0.00
Bingo Manufacturer License	\$9,000.00	Supplies	\$90,504.98
Level 1 Occupational License Application Fee	\$20,000.00	Professional Development	\$55,175.75
Level 2 Occupational License Application Fee	\$170,550.00	Communication Serv & Supplies	\$249,110.78
Supplier Level 2 Occupational Lic Application Fee	\$6,950.00	Professional Services	\$269,601.12
Supplier Level 2 Annual Occupational License Renewal	\$29,825.00	Housekeeping & Janitor Services	\$1,350.00
Gaming License Renewal Fee	\$191,666.67	Maintenance & Repair Services	\$143,462.12
Level 1 Occupational License Renewal Fee	\$13,000.00 \$473,200,00	Computer Equipment	\$206,773.93
Level 2 Occupational License Renewal Fee	\$473,200.00	Motorized Equipment	\$0.00 \$10,444,47
Supplier License Application Fee Supplier Annual License Renewal Fee	\$10,000.00 \$140,000.00	Office Equipment Other Equipment	\$19,444.47 \$6,471.65
Replacement Gaming License	\$12,210.00	Property and Improvements	\$524.99
Class A - Key License Renewal Fee	\$29,373.97	Meeting Space Rentals	\$308.49
Supplier Key & Level 1 Application Fee	\$22,000.00	Equipment Rental & Leases	\$300.49 \$455.00
Supplier Key & Level 1 License Fee	\$20,929.95	Building Lease Payments	\$444,573.32
Junket Supplier Application Fee	\$0.00	Miscellaneous Expenses	\$19,979.19
Junket Supplier License Fee	\$0.00	Total MGC Expenses	\$21,750,955.50
Liquor License	\$6,000.00	· · · · · · · · · · · · · · · · · · ·	+,,
Total License Fees	\$1,622,435.59	Other Expense & Transfers	
Reimbursements	.,,,	Attorney General Salaries	\$91,891.92
MGC Reimbursement - Company Background	\$64,239.28	Attorney General Expense & Equipment	\$21,865.68
MGC Reimbursement - Level 1 Background	\$229,433.05	MSHP Vehicle Maintenance	\$264,562.54
MGC Reimbursement - Supplier Background	\$383,787.38	MSHP Gasoline	\$518,166.00
MGC Reimbursement - Enforcement	\$14,327,208.00	MSHP Automotive Tech PS	\$0.00
MGC Reimbursement - Device Testing	\$0.00	MSHP Enforcement PS	\$0.00
MGC Reimbursement - Other	\$0.00	MSHP Administration	\$1,001.36
Total Reimbursements	\$15,004,667.71	MSHP Academy PS	\$163,058.09
Other Income		MSHP Academy E&E	\$72,748.56
Admission Fees	\$51,348,977.00	MSHP Admin PS	\$31,716.00
Gaming Commission Administrative Income	\$313.96	MSHP Institution	\$50,281.00
Witness Fees	\$459.16	Vehicle Replacement	\$504,900.00
Surplus Property Sales	\$0.00	Refunds	\$95,200.00
Time Deposits Interest	\$1,990.24	Juvenile Court Diversion	\$426,163.49
US/Agency Securities Interest	\$9,792.17	Leasing Operations Transfer	\$0.00 \$0.00
Penalties	\$0.00 \$1.062.15	State Office Building Maintenance Transfer	\$0.00
Employee Personal Exp Reimbursement	\$1,062.15 \$4,313.33	Federal and Other Funds Cap Transfer Other Financing Correction and Variance Transfers	\$0.00 \$0.00
Transfer in of Bingo Fund Balance Vendor Refunds	\$190.44	Total Other Expenses & Transfers	\$2,241,554.64
Other Refunds	\$0.00	Total other Expenses & Transfers	<i>φ2</i> ,241,334.04
Rebates	\$2,701.24	Appropriated Transfers	
Other Misc. Receipts	\$1,000.00	Veterans Commission CI Trust Fund	\$6,000,000.00
Total Other Income	\$51,370,799.69	Missouri National Guard Trust Fund	\$4,000,000.00
	, , , , , , , , ,	Missouri College Guarantee Fund Transfer	\$5,000,000.00
		Early Childhood Development Fund Transfer FY 2012	\$27,800,000.00
		Early Childhood Development Fund Transfer FY 2011	\$1,427,621.97
		Compulsive Gamblers Fund Transfer FY 2012	\$70,000.00
		Compulsive Gamblers Fund Transfer FY 2011	\$0.00
		Cost Allocation Plan Transfer to General Revenue	\$768,208.00
		SFMOF DPS-SHP Transfer	\$0.00
		Total Appropriated Transfers	\$45,065,829.97
Total All Revenue	\$67,997,902.99	Total All Expenses & Transfers	\$69,058,340.11
		Cash Balance*	\$367,184.85

*On July 5, 2012 the remaining cash balance was distributed to the Early Childhood Development Education and Care Fund.



Charitable Gaming

Charitable Gaming includes licensed bingo and other associated games such as pull-tabs, merchandise coin boards, and event tickets. Bingo was legalized in 1980 and came under the Missouri Gaming Commission on July 1, 1994. The operation of bingo and the other associated games is restricted to qualified licensed, religious, charitable, fraternal, veteran, and service organizations. The Charitable Games Division also licenses hall providers, suppliers and manufacturers of bingo products.

All proceeds over and above the actual cost of conducting bingo must be used for lawful, charitable, religious or philanthropic purposes of the organization, and no part of the net earnings may inure to the benefit of any individual member of the organization. Bingo proceeds collected by not-for-profit organizations are used to fund various projects such as veterans homes, drug awareness programs, prevention of child abuse, cancer care and research, Alzheimer's care and research, Boy & Girl Scouts, various religious organizations, scholarships, sight and hearing care for impoverished citizens, and many more.

More than \$100 million has been generated in tax revenue since bingo was legalized. All bingo tax is deposited into the Proceeds for Education Fund. A comparison of tax paid per file period for July 2011 through June 2012 reflects a continued decline in taxes reported for bingo paper sales; however, taxes reported for pull-tab sales continues to increase since the introduction of event tickets. The chart below represents the actual tax reported for bingo paper and pull-tabs for the past five fiscal years.

Actual Tax Reported For File Period									
YEAR	FY08	FY09	FY10	FY11	FY12				
PAPER	\$1,401,276.34	\$1,351,452.78	\$1,278,620.17	\$1,182,732.14	\$1,121,960.79				
PULL-TAB	\$718,314.15	\$864,143.90	\$900,904.72	\$954,922.01	\$952,288.73				
TOTAL	\$2,119,590.49	\$2,215,596.68	\$2,179,524.89	\$2,137,654.15	\$2,074,249.52				

The charts below reflect the total bingo taxes deposited and the total number of licensees over the past four years. The bingo tax deposited is different than the tax reported per file period because of the due date of reporting. Reports are due the last day of the month following the month in which the bingo card or pull-tab was sold; therefore, the tax collected for certain file periods during the fiscal year may be included in different fiscal year deposits.

Total Deposits into Proceeds For Education								
Year	FY09	FY10	FY11	FY12				
Tax Collected	\$2,142,814.76	\$2,198,919.48	\$2,157,213.77	\$2,113,377.22				
Interest Earned	\$23,991.20	\$13,839.13	\$9,202.99	\$7,663.24				
Total	\$2,166,805.96	\$2,212,758.61	\$2,166,416.76	\$2,121,040.46				

TYPE OF LICENSE	FY09	FY10	FY11	FY12
REGULAR BINGO	365	353	339	315
SPECIAL BINGO				
(Valid for one event from 1 to 7 days)	284	279	295	295
ABBREVIATED PULL-TAB (Valid for 24 hours, limit 4 per calendar year)	106	125	136	144
SUPPLIER	4	4	3	2
MANUFACTURER	11	11	9	9
HALL PROVIDER	114	108	101	95



Missouri State Highway Patrol

The Gaming Division, pursuant to a memorandum of understanding with the Missouri Gaming Commission, provides criminal and regulatory enforcement of gaming operations within the state. Under the command of Captain Kevin A. Geiger, the division is divided into four sections: Administrative Services, Investigations, Eastern District Enforcement and Western District Enforcement. The Gaming Division is one of the Patrol's largest divisions, with an authorized strength of 120 uniformed members and three civilians. The staffing of 120 troopers assigned to the Gaming Division does not impact or reduce the number of troopers assigned to patrol Missouri roadways, as allocated by the legislature.

The Gaming Division was established on May 1, 1994, by order of Colonel Fred M. Mills, and was the first new division established within the Patrol since the creation of the Division of Drug and Crime Control in 1983. Strict criminal and regulatory enforcement, as well as meticulous investigations are essential elements to the successful regulation of legalized gambling in Missouri. Because of its history of service with distinction and integrity, the Patrol was given the responsibility of providing investigative, regulatory and criminal law enforcement services, which ultimately police the gaming industry.

The Administrative Services Section, under the supervision of Lieutenant Mark A. Bielawski oversees the collection and preservation of evidence and property, motor equipment fleet management, training, criminal records, case management, overtime, personnel actions and special projects.

The Investigations Section, under the supervision of Lieutenant Rex M. Scism is divided into two units, the Background Unit and the Charitable Games Unit. The Background Unit conducts extensive investigations to determine the suitability of licensees, suppliers and vendors. The Charitable Games Unit oversees 315 licensed bingo operators and is also charged with conducting background investigations on both charitable gaming and riverboat supplier companies.

The Enforcement Section is divided into two districts. The Eastern District is under the supervision of Lieutenant Andrew J. Ley. The Western District is under the supervision of Lieutenant James P. Ripley. Officers assigned to the Enforcement Units are responsible for enforcing both Missouri criminal statutes and Missouri Gaming Commission regulations on the 12 licensed casino properties. Construction is currently under way on Missouri's thirteenth and final casino. The Isle of Capri - Cape Girardeau is scheduled to open in late 2012.

All four sections of the Patrol's Gaming Division are provided clerical support from the Administrative Office Support Assistant, Mrs. Jill E. Speckhals; Information Analyst, Ms. Faith A. Anderson; and Clerk Typist, Ms. Caitlin P. Fall.

The following chart depicts arrests for all casinos statewide:

2012 MSHP-GD FISCAL YEAR													
			C	ASIN	O ARI	REST	TOTA	LS					
BOAT	JUL	AUG	SEP	OCT	NOV	DEC	JAN	FEB	MAR	APR	MAY	JUN	TOTAL
AMERISTAR KC	40	41	42	56	66	50	46	4 5	43	40	54	56	579
AMERISTAR SC	28	39	24	38	44	35	43	31	70	59	34	28	473
ARGOSY	14	25	16	24	10	12	21	17	23	12	10	20	204
HARRAH'S MH	16	17	13	11	14	29	12	12	20	10	17	21	192
HARRAH'S NKC	16	25	8	10	16	11	12	16	17	20	10	10	171
IOC-BN	8	1	6	3	2	4	4	3	7	3	2	10	53
IOC-KC	26	20	14	26	22	20	26	35	49	30	13	23	304
LADY LUCK/IOC	4	1	0	1	4	1	6	0	1	0	2	1	21
LUMIERE PLACE	96	59	48	49	93	71	81	163	101	71	47	135	1014
MARK TWAIN	1	2	1	5	1	3	6	2	4	0	0	1	26
RIVER CITY	12	15	19	15	15	32	16	16	18	28	18	22	226
ST. JO	0	0	0	4	1	5	0	3	3	2	4	0	22
TOTALS	261	245	191	242	288	273	273	343	356	275	211	327	3285



Ameristar Casino Kansas City

General Manager: Sean Barnard 3200 N. Ameristar Drive Kansas City, Missouri 64161 (816) 414-7000

Date Licensed: December 19, 2000 Gaming Space: 140,000 Square Feet Electronic Gaming Devices: 2,638 Table Games: 71 Buffet, (5) Specialty Restaurants, Deli & Food Court Parking Garage 200-Room Hotel 18-Screen Movie Theatre, Concert Hall

Total Capital Investment in Property since Company Purchase: \$421,555,279
Total Capital Investment in Property for Fiscal Year: \$8,810,670
Total Employee Compensation: \$41,026,505
Real Estate/Personal Property Tax: \$4,464,863
State Sales Tax: \$1,542,839
State Withholding Tax on Jackpots: \$1,600,859
Federal Withholding Tax on Jackpots: \$1,850,686
City Lease Payments: \$140,000
Charitable Donations: \$98,373
Total Employment: 1,153
Minority Employment: 436
Female Employment: 545

City of Kansas City, MO

Equipment	Adopted FY 2011-12	Adopted FY 2012-13
City Fleet Replacement	\$6,836,645	\$6,423,731
Capital Maintenance		
Roadways and Sidewalks		
Street Resurfacing	\$2,459,956	\$114,367
Sidewalks	\$300,000	\$0
Boulevard Reconstruction	\$500,000	\$0
Subtotal:	\$3,259,956	\$114,367
Streetlight System		
Streetlight Upgrade Debt Service	\$6,668,128	\$6,451,700
Streetlight Maintenance	\$0	\$0
Subtotal:	\$6,668,128	\$6,451,700
Public Facilities		
Kauffman Performing Arts Center Garage Debt Service	\$0	\$3,110,202
Facilities Capital Maintenance	\$285,271	\$0
Community Centers	\$500,000	\$0
Subtotal:	\$785,271	\$3,110,202
Canital Maintenance Total	\$10,713,355	\$9,676,269
Capital Maintenance Total:	\$10,713,335	\$9,070,209
Total Gaming Funds Allocated:	\$17,550,000	\$16,100,000

SOURCE: City of Kansas City



Kauffman Performing Arts Center/ Arts District Garage

Improvements Accomplished from Local Gaming Revenues

Ameristar Casino St. Charles

General Manager: Jim Franke	City of St. Charles
1260 South Main Street	
St. Charles, Missouri 63301	DESCRIPTION
(314) 940-4300	Stormwater Projects:
(017) 010 1000	Debt Service - Stormwater Bonds \$
	Miscellaneous Stormwater Projects
Date Licensed: December 19, 2000	Misc Creek Bank stabilization
Gaming Space: 130,000 Square Feet	NPDES program
	Creek bank cleaning
Electronic Gaming Devices: 2,612	Boone's Lick Box Culvert Cole Creek (Canary to Hunters Ridge)
Table Games: 72	Cole Creek (Droste to Ruth)
Duffet (C) Specialty Destaurante 8 Deli	Oak Trail Flood Protection
Buffet, (6) Specialty Restaurants & Deli	Sunset /Valley Drive Storm Sewer
400-Room Hotel	Bee-Jay Drive Storm Sewer
Meeting space, Ballrooms	Boschert Creek (W Adams to Clark)
	Little Hills Industrial 929-949 St. Charles Avenue
Parking Garage	Missouri River Flood Gates
	Street Projects:
Total Capital Investment in Property since Company	Street Contingency
	Street Surface Repairs & Alley & Sidewalk Maintenance
Purchase: \$776,263,447	Sidewalk Extensions & Inventory Traffic Calming
Total Capital Investment in Property for	Elm Street Widening
Fiscal Year: \$11,754,681	High Visibility Traffic Markings
	Sign Replacements / Upgrades
Total Employee Compensation: \$49,514,782	Interchange Enhancements
Real Estate/Personal Property Tax: \$6,741,021	Street Lighting Bridge Maintenance
State Sales Tax: \$1,895,670	Diekamp Lane Reconstruction
	Droste & Ruth Interesction Improvements
State Withholding Tax on Jackpots: \$1,993,081	Reconstruction of Hackmann Road @ Kettering
Federal Withholding Tax on Jackpots: \$1,936,292	South Old 94 / Muegge Rt Turn
• • • • • • • • • • • • • • • • • • •	Comprehensive Traffic Planning Update Mercantile Sidewalk
Charitable Donations: \$147,037	Old Friedens Sidewalk
Total Employment: 1,443	Dump Truck
Minority Employment: 500	Street Personnel Vehicle Replacement
	Street Sweeper
Female Employment: 667	Platform Lift Truck
	Anti-Icing System

. .



Cole Creek

Improvements Accomplished from Local Gaming Revenues

Soldier Pile Wall



NPDES program		-
	15,993	25,000
Creek bank cleaning		10,000
Boone's Lick Box Culvert		
Cole Creek (Canary to Hunters Ridge)	1,654,865	-
Cole Creek (Droste to Ruth)	176,798	650,000
Oak Trail Flood Protection	110,100	000,000
	70.047	
Sunset /Valley Drive Storm Sewer	79,917	-
Bee-Jay Drive Storm Sewer	29,235	
Boschert Creek (W Adams to Clark)	46,516	-
Little Hills Industrial	6,514	250,000
929-949 St. Charles Avenue		125,000
Missouri River Flood Gates	-	150,000
Street Projects:		
Street Contingency	100,000	300,000
Street Surface Repairs & Alley & Sidewalk Maintenance		350,000
Sidewalk Extensions & Inventory	30,000	100,000
Traffic Calming	1,226	5,000
-		5,000
Elm Street Widening	111,594	
High Visibility Traffic Markings		
Sign Replacements / Upgrades		70,000
Interchange Enhancements		25,000
Street Lighting	97,303	120,000
Bridge Maintenance	52,994	50,000
Diekamp Lane Reconstruction	222,607	
Droste & Ruth Interesction Improvements	7,784	
Reconstruction of Hackmann Road @ Kettering	20,322	
South Old 94 / Muegge Rt Turn	20,022	28,350
Comprehensive Traffic Planning Update	00.004	100,000
Mercantile Sidewalk	38,631	
Old Friedens Sidewalk		50,000
Dump Truck		125,000
Street Personnel Vehicle Replacement		25,000
Street Sweeper	250,000	
Platform Lift Truck	85,000	
Anti-Icing System	128,726	
N. Fairgrounds Rd. Ext (Boone Ave to 1st Capitol)		
		040.000
Street Division Facility		
Street Division Facility		213,000
Facilities Maintenance:	220.000	
Facilities Maintenance: City Hall Parking Garage Repair & Renovation	330,000	160,000
Facilities Maintenance: City Hall Parking Garage Repair & Renovation Holiday Lighting	31,200	
Facilities Maintenance: City Hall Parking Garage Repair & Renovation Holiday Lighting Underground Sprinkler @ Veteran's Memorial	31,200 2,840	160,000
Facilities Maintenance: City Hall Parking Garage Repair & Renovation Holiday Lighting	31,200	160,000
Facilities Maintenance: City Hall Parking Garage Repair & Renovation Holiday Lighting Underground Sprinkler @ Veteran's Memorial	31,200 2,840	160,000
Facilities Maintenance: City Hall Parking Garage Repair & Renovation Holiday Lighting Underground Sprinkler @ Veteran's Memorial Office Improvement Cemetery	31,200 2,840	160,000
Facilities Maintenance: City Hall Parking Garage Repair & Renovation Holiday Lighting Underground Sprinkler @ Veteran's Memorial Office Improvement Cemetery Police Department:	31,200 2,840 72,342	160,000 35,000 -
Facilities Maintenance: City Hall Parking Garage Repair & Renovation Holiday Lighting Underground Sprinkler @ Veteran's Memorial Office Improvement Cemetery Police Department: Personnel Costs	31,200 2,840 72,342	160,000 35,000 -
Facilities Maintenance: City Hall Parking Garage Repair & Renovation Holiday Lighting Underground Sprinkler @ Veteran's Memorial Office Improvement Cemetery Police Department: Personnel Costs Fire: Personnel Costs	31,200 2,840 72,342 5,119,934	160,000 35,000 - 5,163,684 3,269,966
Facilities Maintenance: City Hall Parking Garage Repair & Renovation Holiday Lighting Underground Sprinkler @ Veteran's Memorial Office Improvement Cemetery Police Department: Personnel Costs Fire: Personnel Costs Contruction of Fire Station 4	31,200 2,840 72,342 5,119,934	160,000 35,000 - 5,163,684
Facilities Maintenance: City Hall Parking Garage Repair & Renovation Holiday Lighting Underground Sprinkler @ Veteran's Memorial Office Improvement Cemetery Police Department: Personnel Costs Fire: Personnel Costs Contruction of Fire Station 4 Economic Development/Redevelopment:	31,200 2,840 72,342 5,119,934 3,242,369	160,000 35,000 - 5,163,684 3,269,966 80,000
Facilities Maintenance: City Hall Parking Garage Repair & Renovation Holiday Lighting Underground Sprinkler @ Veteran's Memorial Office Improvement Cemetery Police Department: Personnel Costs Fire: Personnel Costs Contruction of Fire Station 4 Economic Development/Redevelopment: Economic Development Fund	31,200 2,840 72,342 5,119,934 3,242,369 55,198	160,000 35,000 - 5,163,684 3,269,966
Facilities Maintenance: City Hall Parking Garage Repair & Renovation Holiday Lighting Underground Sprinkler @ Veteran's Memorial Office Improvement Cemetery Police Department: Personnel Costs Contruction of Fire Station 4 Economic Development/Redevelopment: Economic Development Fund Community Center Project	31,200 2,840 72,342 5,119,934 3,242,369 55,198	160,000 35,000 - 5,163,684 3,269,966 80,000 100,000 -
Facilities Maintenance: City Hall Parking Garage Repair & Renovation Holiday Lighting Underground Sprinkler @ Veteran's Memorial Office Improvement Cemetery Police Department: Personnel Costs Contruction of Fire Station 4 Economic Development/Redevelopment: Economic Development Fund Community Center Project Arena Project	31,200 2,840 72,342 5,119,934 3,242,369 55,198 - 300,000	160,000 35,000 - 5,163,684 3,269,966 80,000
Facilities Maintenance: City Hall Parking Garage Repair & Renovation Holiday Lighting Underground Sprinkler @ Veteran's Memorial Office Improvement Cemetery Police Department: Personnel Costs Fire: Personnel Costs Contruction of Fire Station 4 Economic Development/Redevelopment: Economic Development Fund Community Center Project Arena Project City Logo Project	31,200 2,840 72,342 5,119,934 3,242,369 55,198 - 300,000 6,800	160,000 35,000 - 5,163,684 3,269,966 80,000 100,000 -
Facilities Maintenance: City Hall Parking Garage Repair & Renovation Holiday Lighting Underground Sprinkler @ Veteran's Memorial Office Improvement Cemetery Police Department: Personnel Costs Contruction of Fire Station 4 Economic Development Fund Community Center Project Arena Project City Logo Project Façade Grant	31,200 2,840 72,342 5,119,934 3,242,369 55,198 - 300,000	160,000 35,000 - 5,163,684 3,269,966 80,000 100,000 -
Facilities Maintenance: City Hall Parking Garage Repair & Renovation Holiday Lighting Underground Sprinkler @ Veteran's Memorial Office Improvement Cemetery Police Department: Personnel Costs Fire: Personnel Costs Contruction of Fire Station 4 Economic Development/Redevelopment: Economic Development Fund Community Center Project Arena Project City Logo Project	31,200 2,840 72,342 5,119,934 3,242,369 55,198 - 300,000 6,800	160,000 35,000 - 5,163,684 3,269,966 80,000 100,000 -
Facilities Maintenance: City Hall Parking Garage Repair & Renovation Holiday Lighting Underground Sprinkler @ Veteran's Memorial Office Improvement Cemetery Police Department: Personnel Costs Contruction of Fire Station 4 Economic Development Fund Community Center Project Arena Project City Logo Project Façade Grant	31,200 2,840 72,342 5,119,934 3,242,369 55,198 - 300,000 6,800	160,000 35,000 - 5,163,684 3,269,966 80,000 100,000 - 300,000
Facilities Maintenance: City Hall Parking Garage Repair & Renovation Holiday Lighting Underground Sprinkler @ Veteran's Memorial Office Improvement Cemetery Police Department: Personnel Costs Contruction of Fire Station 4 Economic Development/Redevelopment: Economic Development Fund Community Center Project Arena Project City Logo Project Façade Grant 370-North 94 Improvements	31,200 2,840 72,342 5,119,934 3,242,369 55,198 - 300,000 6,800	160,000 35,000 - 5,163,684 3,269,966 80,000 100,000 - 300,000
Facilities Maintenance: City Hall Parking Garage Repair & Renovation Holiday Lighting Underground Sprinkler @ Veteran's Memorial Office Improvement Cemetery Police Department: Personnel Costs Contruction of Fire Station 4 Economic Development/Redevelopment: Economic Development Fund Community Center Project Arena Project Fiaçade Grant 370-North 94 Improvements Other Facilities	31,200 2,840 72,342 5,119,934 3,242,369 55,198 - 300,000 6,800	160,000 35,000 - 5,163,684 3,269,966 80,000 100,000 - 300,000 5,000
Facilities Maintenance: City Hall Parking Garage Repair & Renovation Holiday Lighting Underground Sprinkler @ Veteran's Memorial Office Improvement Cemetery Police Department: Personnel Costs Contruction of Fire Station 4 Economic Development/Redevelopment: Economic Development Fund Community Center Project Arena Project City Logo Project Façade Grant 370-North 94 Improvements Other Facilities Foundry Art Center Cemetery Office Refurbishment	31,200 2,840 72,342 5,119,934 3,242,369 55,198 - 300,000 6,800 41,138	160,000 35,000 - 5,163,684 3,269,966 80,000 100,000 - 300,000 5,000
Facilities Maintenance: City Hall Parking Garage Repair & Renovation Holiday Lighting Underground Sprinkler @ Veteran's Memorial Office Improvement Cemetery Police Department: Personnel Costs Contruction of Fire Station 4 Economic Development/Redevelopment: Community Center Project Arena Project City Logo Project Façade Grant 370-North 94 Improvements Other Facilities Foundry Art Center Cemetery Office Refurbishment ADA Upgrades - St Charles Historical Society	31,200 2,840 72,342 5,119,934 3,242,369 55,198 - 300,000 6,800 41,138 - 79,050	160,000 35,000 - 5,163,684 3,269,966 80,000 100,000 - 300,000 5,000 210,000 -
Facilities Maintenance: City Hall Parking Garage Repair & Renovation Holiday Lighting Underground Sprinkler @ Veteran's Memorial Office Improvement Cemetery Police Department: Personnel Costs Contruction of Fire Station 4 Economic Development/Redevelopment: Economic Development Fund Community Center Project Arena Project City Logo Project Façade Grant 370-North 94 Improvements Other Facilities Foundry Art Center Cemency Office Refurbishment ADA Upgrades - St Charles Historical Society Senior Center Improvements	31,200 2,840 72,342 5,119,934 3,242,369 55,198 - 300,000 6,800 41,138	160,000 35,000 - 5,163,684 3,269,966 80,000 100,000 - 300,000 5,000
Facilities Maintenance: City Hall Parking Garage Repair & Renovation Holiday Lighting Underground Sprinkler @ Veteran's Memorial Office Improvement Cemetery Police Department: Personnel Costs Contruction of Fire Station 4 Economic Development/Redevelopment: Economic Development Fund Community Center Project Arena Project Façade Grant 370-North 94 Improvements Other Facilities Foundry Art Center Cemetery Office Refurbishment ADA Upgrades - St Charles Historical Society Senior Center Improvements	31,200 2,840 72,342 5,119,934 3,242,369 55,198 - 300,000 6,800 41,138 - 79,050 55,000	160,000 35,000 - 5,163,684 3,269,966 80,000 100,000 - 300,000 5,000 210,000 -
Facilities Maintenance: City Hall Parking Garage Repair & Renovation Holiday Lighting Underground Sprinkler @ Veteran's Memorial Office Improvement Cemetery Police Department: Personnel Costs Contruction of Fire Station 4 Economic Development/Redevelopment: Economic Development Fund Community Center Project Arena Project City Logo Project Façade Grant 370-North 94 Improvements Other Facilities Foundry Art Center Cemency Office Refurbishment ADA Upgrades - St Charles Historical Society Senior Center Improvements	31,200 2,840 72,342 5,119,934 3,242,369 55,198 - 300,000 6,800 41,138 - 79,050	160,000 35,000 - 5,163,684 3,269,966 80,000 100,000 - 300,000 5,000 210,000 -
Facilities Maintenance: City Hall Parking Garage Repair & Renovation Holiday Lighting Underground Sprinkler @ Veteran's Memorial Office Improvement Cemetery Police Department: Personnel Costs Contruction of Fire Station 4 Economic Development/Redevelopment: Economic Development Fund Community Center Project Arena Project Façade Grant 370-North 94 Improvements Other Facilities Foundry Art Center Cemetery Office Refurbishment ADA Upgrades - St Charles Historical Society Senior Center Improvements	31,200 2,840 72,342 5,119,934 3,242,369 55,198 - 300,000 6,800 41,138 - 79,050 55,000	160,000 35,000 - 5,163,684 3,269,966 80,000 100,000 - 300,000 5,000 210,000 -

Actual

<u>CY 2011</u>

780,000 \$

Budget

CY 2012

780,000

SOURCE: City of St. Charles



Argosy Riverside Casino

General Manager: John Chaszar **City of Riverside** 777 NW Argosy Parkway Riverside, Missouri 64150 **Assistance to Other Entities** (816) 746-3100 Northland Healthcare Access \$ 35,000 Park Hill School District 23,500 Date Licensed: June 22, 1994 **Platte Senior Services** 20,000 Gaming Space: 62,000 Square Feet Miles of Smiles Electronic Gaming Devices: 1,674 Platte County Health Department Table Games: 33 Synergy Buffet, (2) Specialty Restaurants, Deli & Coffee House MOCSA 258-Room Hotel American Red Cross Meeting Space YMCA of Greater Kansas City Parking Garage Girls on the Run **Equipment Purchases** Total Capital Investment in Property since Company City Radio System Wayside Horns Purchase: \$238.619.011 **Public Safety Vehicles** Total Capital Investment in Property for Public Works Equipment Fiscal Year: \$2,592,986 **Computer Equipment** Total Employee Compensation: \$35,085,385 Financial System Upgrade Real Estate/Personal Property Tax: \$2,917,368 **Community Center Equipment** State Sales Tax: \$1,154,604 **Park Improvements** State Withholding Tax on Jackpots: \$1,458,955 Park/Trail Improvements Federal Withholding Tax on Jackpots: \$1,658,706 **Horizons Development Commitment** City Lease Payments: \$4,387,956 900 Acre Industrial Park Charitable Donations: \$187,708 41st Street Total Employment: 826 Mattox Road Minority Employment: 342 **Economic Development Consultant** Female Employment: 439 Major Thoroughfare/Infrastructure Northwood Road Vivion Road Bridge & 48th Street Waterline Improvements Street Maintenance Program Facility Improvements **Community Services**



Riverside Horizons Groundbreaking

Improvements Accomplished from Local Gaming Revenues





Harrah's Maryland Heights

General Manager: Ryan Hammer	City of Maryland Heights		
777 Casino Center Drive	General Fund	2011	2010
Maryland Heights, Missouri 63146	Operating expenses-Police Department	\$1,400,000	\$1,400,000
	Other operating costs	1,498,832	2,241,858
(314) 770-8100	Total Operating Expenses	2,898,832	3,641,858
	Residential trash, recycling, and yard waste services	1,707,610	1,668,830
Date Licensed: March 11, 1997	Total General Fund	4,606,442	5,310,688
Gaming Space: 120,000 Square Feet	Parks Fund Provides funding for park and recreation programs	497,994	479,600
Electronic Gaming Devices: 2,180	Provides funding for park and recreation programs	497,994	479,000
Table Games: 80	Capital Improvement Projects		
	Street maintenance-concrete and asphalt	1,146,258	1,416,568
Buffet, (5) Specialty Restaurants, Coffee House	Cumberland Ave	6,526	327,906
502-Room Hotel	Park Land Acquistions		184,590
Meeting Space	Fee Fee Road Sidewalk	1,040,706	
o .	Parkwood Lane	19,856	686,410
Parking Garage	Craigshire Drive	55,000	1,893,665
	Lackland Road Essex Avenue		1,689,713 1,240,778
Total Capital Investment in Property since Company	Reading Avenue		218,439
	Other street improvements	178,019	241,538
Purchase: \$546,994,873	Dorsett Road Walkway		250,000
Total Capital Investment in Property for	Reading Avenue	81,180	
Fiscal Year: \$5,478,659	Progress Parkway	430,882	
	McKelvey Woods Court	97,824	
Total Employee Compensation: \$45,216,774	Westline Industrial Drive	2,726	789,272
Real Estate/Personal Property Tax: \$8,103,028	Dorsett Road at Progress Parkway improvements	314,671	354,014
State Sales Tax: \$1,189,043	Public Works Dump Truck Computer software upgrades	146,986 444,123	253,711 128,575
	Capital improvement project management	416,000	414,000
State Withholding Tax on Jackpots: \$3,061,426	Total Capital Improvement Expenditures	4,380,757	10,089,179
Federal Withholding Tax on Jackpots: \$2,074,950		.,,.	,,
Charitable Donations: \$49,637	Total expenditures of gaming funds	\$9,485,193	\$15,879,467
Total Employment: 1,255	Total expenditures 2010-2011	\$25,364,660	
Minority Employment: 526	Total gaming taxes received 2010-2011	\$25,642,531	
Female Employment: 580	SOURCE: City of Maryland Heights		

SOURCE: City of Maryland Heights



Dorsett Road/Creve Coeur Park Sidewalks

Improvements Accomplished from Local Gaming Revenues



Essex Avenue Improvements

Fee Fee Road Sidewalks



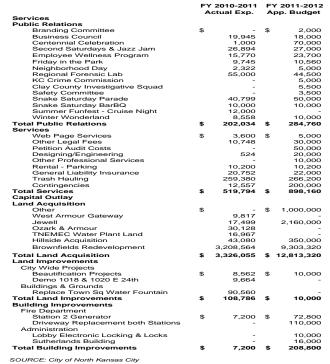
Harrah's North Kansas City

General Manager: Thomas Cook One Riverboat Drive North Kansas City, Missouri 64116 (816) 472-7777

Date Licensed: September 22, 1994 Gaming Space: 63,300 Square Feet Electronic Gaming Devices: 1,522 Table Games: 62 Buffet, (4) Specialty Restaurants, Coffee House 200-Room Hotel Meeting Space Parking Garage

Total Capital Investment in Property since Company Purchase: \$417,750,628 Total Capital Investment in Property for Fiscal Year: \$2,576,555 Total Employee Compensation: \$37,618,049 Real Estate/Personal Property Tax: \$2,456,213 State Sales Tax: \$982,468 State Withholding Tax on Jackpots: \$2,076,029 Federal Withholding Tax on Jackpots: \$1,481,964 City Lease Payments: \$3,786,647 Charitable Donations: \$473.071 Total Employment: 973 Minority Employment: 320 Female Employment: 426

City of North Kansas City







NGV Single Family Homes

Police Department

Improvements Accomplished from Local Gaming Revenues

		2010-2011 ctual Exp.		Y 2011-2012 pp. Budget
Equipment				
Administration				
Emergency Generator (Fence)	\$	-	\$	30,000
Fire Department				
Firefighter Personal Protective Equip. Fire Safety Equipment Replacement		28,026		25.000
Ambulance		-		25,000
Police Department		-		220,000
Police Department Police Canine		10.875		10 500
Police Canine Police Vehicles		11,839		12,500 196,948
Radio System		113,224		196,946
Body Armor		6.928		-
Total Equipment	\$	170,891	\$	484.448
Information Technology	φ	170,031	φ	404,440
Police Department				
Public Safety Wireless	\$	2,700	\$	-
E-ticketing System	-		-	48.000
In Car Camera Upgrade		-		60,000
Interdepartmental				
Computer Upgrades/ All Departs.		-		69,000
Server Software Upgrade		-		33,500
Disaster Recovery Program		-		15,000
Geographic Information Systems		22,480		-
Replacement Computers		14,839		-
Telephone System Software Upgrade		5,847		-
Laserfiche Scanner Replacement	-	1,595		
Total Information Technology	\$	47,462	\$	225,500
Infrastructure Administration				
Parking Lot - 13th Ave. & Clay St.	\$	938,907	\$	
Remove 26th Ave. Parking Area	Φ	936,907	Φ	10.500
Total Infrastructure	\$	938,907	\$	10,500
Partnerships	φ	350,307	φ	10,500
Kansas City Trails	\$	8,120	\$	
River Bed Degradation Study	Ψ	50,000	Ψ	50,000
Total Partnerships	\$	58,120	\$	50,000
Interfund Transfers Out	-	,	-	,
Transfer to General Fund	\$	2,300,000	\$	2,000,000
Transfer to Park Fund		55,000		55,000
Transfer to Health Insurance Reserve		73,200		· -
Transfer to Library		4,000		4,000
Transfer to Library Reserve		200,000		-
Transfer to Communications Fund		542,300		430,000
Total Interfund Transfers Out	\$	3,174,500	\$	2,489,000
TOTAL EXPENDITURES	\$	8,351,714	\$	17,189,728



Isle of Capri - Boonville

General Manager: Barron Fuller 100 Isle of Capri Boulevard Boonville, MO 65233 (660) 882-1200

Date Licensed: December 6, 2001 Gaming Space: 28,000 Square Feet Electronic Gaming Devices: 991 Table Games: 19 Buffet, (1) Specialty Restaurant & Deli Meeting Space, Ballroom 120-Room Hotel

Total Capital Investment in Property since Company Purchase: \$102,641,000 Total Capital Investment in Property for Fiscal Year: \$3,185,000 Total Employee Compensation: \$13,769,000 Real Estate/Personal Property Tax: \$573,000 State Sales Tax: \$356,000 State Sales Tax: \$356,000 State Withholding Tax on Jackpots: \$906,000 Federal Withholding Tax on Jackpots: \$1,275,000 Charitable Donations: \$40,000 Total Employment: 491 Minority Employment: 42 Female Employment: 259

City of Boonville

Expenditures	20	<u>)11-2012</u>	Expenditures
Howard County Sheriff's Department	\$	31,250	Ballfield Turf Program
Howard County Prosecuting Attorney	\$	18,750	Street Tree Maintenance
New Franklin Police Department	\$	12,500	Police Cars (1)
Cooper County Sheriff's Department	\$	43,750	Computer Equipment
Cooper County Prosecuting Attorney	\$	25,000	Drainage Projects
Moniteau County Sheriff's Department	\$	5,000	Street Overlay Program
Mustang	\$	25,000	Demolitions
City of Otterville	\$	1,000	Insurance - Property/Business Interruption
City of Bunceton	\$	1,000	Police Department - Base Transmitter
City of Pilot Grove	\$	2,000	Park Shop
City of Prairie Home	\$	1,000	Planning Related
City of Blackwater	\$	1,000	ADA Projects
Boonslick Y.M.C.A.	\$	64,800	Miscellaneous Engineering
Unlimited Opportunities	\$	7,000	Claims/Insurance Deductible
Friends of Historic Boonville	\$	2,500	Street/Park Departments Equipment
Boonville Jaycees	\$	4,000	Southeast Sewer Project
Neighbors Helping Neighbors	\$	8,000	Gator Snow Kit/Cab for JD
Boonslick Senior Center	\$	5,000	Sidewalk Program
Transfer to General Fund (Operations)	\$	770,000	Siren (Warning) Maintenance
Transfer to Solid Waste	\$	20,000	Other Various Small Items
Debt Service Payment 2008 and 2010 COP's	\$	836,018	
Water Line - Krohn Tower to Poplar	\$	17,937	
Foundation	\$	250,000	
Water Plant - Basin Repair	\$	152,429	
Water Plant - Yard Valves/Piping	\$	142,065	
Water Plant - Hi Service Pump	\$	20,217	
Wastewater Plant - Disinfection Project	\$	2,000	
Wastewater Plant - Orbal Repairs	\$	62,167	
Wastewater Plant - Engineering Study	\$	79,040	
Wastewater Plant - Collection System-Rehab	\$	104,289	
Wastewater Plant - Bar Screen Project	\$	157,356	
Wastewater - Lift Station Maintenance	\$	21,050	
Summer Recreation Program	\$	7,160	
•			τοτΑ

TOTAL \$ 4,232,124

FY 2011-2012

\$

\$

\$ \$

\$

\$

\$

\$

\$ \$

\$

\$ \$

\$

\$

\$

\$

\$

\$

\$

8,626

21,862 27,099

11,361

222,454

419,856

1 963

34,847

24.065

18,982

12,311

22,837

19,715

28,235

100,563 248,925

9,817

7.602

3,511

87,215

SOURCE: City of Boonville



Orbal Rotors at the Wastewater Treatment Plant

Improvements Accomplished from Local Gaming Revenues

Mechanical Bar Screen at the Wastewater Treatment Plant



Isle of Capri - Kansas City

General Manager: Todd Steffen 1800 E. Front Street Kansas City, Missouri 64120 (816) 855-7777

Date Licensed: June 6, 2000 Gaming Space: 45,300 Square Feet Electronic Gaming Devices: 1,068 Table Games: 20 Buffet, (3) Specialty Restaurants Parking Garage

Total Capital Investment in Property since Company Purchase: \$101,483,714
Total Capital Investment in Property for Fiscal Year: \$3,306,600
Total Employee Compensation: \$18,940,196
Real Estate/Personal Property Tax: \$465,932
State Sales Tax: \$419,060
State Withholding Tax on Jackpots: \$335,670
Federal Withholding Tax on Jackpots: \$574,596
City Lease Payments: \$3,157,976
Charitable Donations: \$53,359
Total Employment: 425
Minority Employment: 204
Female Employment: 199

City of Kansas City, MO

Equipment	Adopted FY 2011-12	Adopted FY 2012-13
City Fleet Replacement	\$6,836,645	\$6,423,731
Capital Maintenance		
Roadways and Sidewalks		
Street Resurfacing	\$2,459,956	\$114,367
Sidewalks	\$300,000	\$0
Boulevard Reconstruction	\$500,000	\$0
Subtotal:	\$3,259,956	\$114,367
Streetlight System		
Streetlight Upgrade Debt Service	\$6,668,128	\$6,451,700
Streetlight Maintenance	\$0	\$0
Subtotal:	\$6,668,128	\$6,451,700
Public Facilities		
Kauffman Performing Arts Center Garage Debt Service	\$0	\$3,110,202
Facilities Capital Maintenance	\$285,271	\$0
Community Centers	\$500,000	\$0
Subtotal:	\$785,271	\$3,110,202
Capital Maintenance Total:	\$10,713,355	\$9,676,269
Total Gaming Funds Allocated:	\$17,550,000	\$16,100,000

SOURCE: City of Kansas City



12th Street Streetlights

Improvements Accomplished from Local Gaming Revenues

Lady Luck of Caruthersville

City of Caruthersville

General Manager: Lyle Randolph							
777 E. 3rd Street	GAMING REVENUE		2009-10		2010-11	2011-12	2012-13
Caruthersville, Missouri 63830	EXPENDITURES		2009-10		2010-11	2011-12	Budget
(573) 333-1000	Drainage						
()	Drainage	\$	184,871.86	\$	150,465.79		
Date Licensed: April 27, 1995	Water/Wastewater Improvements						
	Water Tower Maintenance			\$	55,569.38		
Gaming Space: 21,400 Square Feet	Hwy 84 Water line repair			\$	70,000.00		
Electronic Gaming Devices: 595	Street Improvements			,	-,		
Table Games: 14	Miscellaneous Street Improvements	\$	33,312.33	\$	167,345.10	\$153,490.18	
(1) Specialty Restaurant	Public Safety						
RV Park (27-space)	Fire Hydrants						\$ 24,000.00
rv Fair (27-space)	CIF Funding	•		\$	5,000.00	A 400 004 04	A 105 300 00
	Additional Police Officers	\$	106,573.50			\$103,331.81	\$105,700.00
Total Capital Investment in Property since Company	Police Computer Software Police Equipment	\$	79,029.00	\$	2,253.19		
Purchase: \$55,153,339	Other Infrastructure	φ	79,029.00				
Total Capital Investment in Property for	Sidewalks	\$	1,254.15			\$ 11 690 38	\$ 10,000.00
	Tennis Courts	Ψ	1,201.10	\$	50,000.00	φ 11,000.00	\$ 50,000.00
Fiscal Year: \$1,714,965	Downtown Redevelopment			\$	29,304.57		. ,
Total Employee Compensation: \$9,645,027	Armory Roof					\$ 8,611.63	\$ 2,500.00
Real Estate/Personal Property Tax: \$309,779	Administration software/equipment			\$	-	\$ 6,519.11	
State Sales Tax: \$173,040	Economic Development			\$	54,999.96	\$ 45,833.30	\$ 55,000.00
	Skate Park	•	~~~~~~~	•		A A A A A A A A A A	\$ 5,000.00
State Withholding Tax on Jackpots: \$153,789	Community Betterment	\$	33,312.33	\$	4,471.20	\$ 8,391.28	\$ 10,000.00
Federal Withholding Tax on Jackpots: \$126,816	Replace Phone system for City Hall	Ф	5,323.51				
Charitable Donations: \$117,957	TOTAL	\$	443,676.68	\$	696,812.98	\$ 337,867.69	\$262,200.00
Total Employment: 311		Ψ	110,010.00	Ψ	000,012100	φ 301,001100	<u>+ -02,200.00</u>
Minority Employment: 101	SOURCE: City of Caruthersville						
	CCCRCE. ON OF CARAMONING						

Improvements Accomplished from Local Gaming Revenues

Female Employment: 173



Lumière Place

General Manager: Jeff Babinski 999 N. Second Street St. Louis, MO 63102 (314) 881-7777

Date Licensed: December 19, 2007 Gaming Space: 75,000 Square Feet Electronic Gaming Devices: 2,002 Table Games: 67 Buffet, (4) Specialty Restaurants, Coffee House Meeting Space, Ballroom 294-Room Hotel Parking Garage

Total Capital Investment in Property since Company Purchase: \$572,287,421 Total Capital Investment in Property for Fiscal Year: \$6,846,249 Total Employee Compensation: \$41,290,982 Real Estate/Personal Property Tax: \$7,339,617 State Sales Tax: \$1,415,096 State Withholding Tax on Jackpots: \$1,495,456 Federal Withholding Tax on Jackpots: \$1,025,213 Charitable Donations: \$280,764 Total Employment: 1,290 Minority Employment: 729 Female Employment: 605

Wellington Avenue Bridge Project



Improvements Accomplished from Local Gaming Revenues

City of St. Louis

Sources of Gaming Revenue:

Local Portion of AGR Tax - 2.1%: Allocated to support police patrols, fire marine unit supplies and conduct public safety related capital improvements on the riverfront.
 Local Portion of Admission Fee - \$1.00: Allocated primarily to the City's Capital Fund and Port Authority. These funds are budgeted each year for items such as arterial street paving, bridge repair, rolling stock replacement, public building improvements, development efforts, etc.
 Port Authority Lease (2% of AGR): With the closure of the President Casino on the Landing in July 2010,

the City's Port Authority is no longer receiving lease payments. FY10¹ **FY09** FY13¹ **FY11** FY12 Public Safety Payment to Port Authority 140.000 \$ 140.000 \$ Police Patrols 2.350.000 \$ 5.782.653 4,500,000 4.350.000 4,450,000 \$ \$ \$ \$ 22,653 Fire Department Marine Unit Supplies \$ 16,017 25,000 25,000 25.000 Flood Wall Improvements ,000,000 170,000 ,000,000 \$ 4,375,000 \$ 4,475,000 Subtotal 3,512,653 \$ 6,108,670 5,525,000 Capital Improvements Capital Fund Contribution 9,980,000 5,885,000 6,714,525 5,750,000 \$ \$ 5,285,000 \$ \$ Subtotal 9,980,000 5,750,000 \$ \$ 5,285,000 \$ 5,885,000 6,714,525 **Economic Development** Payment to Port Authority SLDC Economic Development (lease revenue) 760.000 760,000 \$ 705.000 \$ 805.000 \$ 710.475 \$ 459,833 407,386 1,219,833 710,475 Subtotal 1.167.386 705 000 805 000 \$ 10,482,486 \$ 17,256,056 \$ 11,515,000 \$ 11,065,000 \$ 11,900,000 Total

Note:

¹ FY10 actual gaming and lease revenue totaled \$13.5M. Expenditures include appropriations of prior year surpluses of \$3.8M in FY10 and \$0.9M in FY13.



River City Casino

General Manager: Neil Walkoff 777 River City Casino Blvd. St. Louis, MO 63125 (314) 388-7502

Date Licensed: March 1, 2010 Gaming Space: 90,000 Square Feet Electronic Gaming Devices: 2,024 Table Games: 61 Buffet, (4) Specialty Restaurants, Coffee & Tea House

Total Capital Investment in Property since Company Purchase: \$358,078,608 Total Capital Investment in Property for Fiscal Year: \$13,658,193 Total Employee Compensation: \$30,868,202 Real Estate/Personal Property Tax: \$8,717,763 State Sales Tax: \$567,794 State Withholding Tax on Jackpots: \$1,513,905 Federal Withholding Tax on Jackpots: \$1,787,182 City Lease Payments: \$4,808,701 Charitable Donations: \$28,953 Total Employment: 965 Minority Employment: 387 Female Employment: 385



Improvements Accomplished from Local Gaming Revenues

St. Louis County

Revenues: Admission Tax Gaming Tax Total	\$ \$	6,494,897 4,282,154 10,777,051	
Expenditures: Police Crime Laboratory / 911 Call Center	\$	331,660	The County leveraged casino revenues to issue \$11.6 million in bonds for the purpose of constructing a new police crime laboratory and equipping the County's 911 call center. The expenditure amount reflected in this report represents debt service payments made between July 1, 2011 and June 30, 2012.
Business Incubator Center	\$	491,631	The County leveraged casino revenues to issue \$7.1 million in bonds for the purpose of renovating and improving existing business incubator facilities and acquiring and renovating new business incubator facilities. These facilities provide affordable office and warehouse space and support services to new and growing businesses in a variety of disciplines including information technology, research, transportation and distribution, and professional services. The expenditure amount reflected in this report represents debt service payments made between July 1, 2011 and June 30, 2012.
General public safety costs	\$	3,950,494	
General government costs	\$	6,003,266	
Total	\$	10,777,051	
SOURCE: St. Louis County			

St. Louis County Port Authority

(Lease revenue committed since inception of Program)

Grant Funds Awarded (27 Community Organizations): Representative Projects:
* <u>Lemay Child and Family Center</u> - Constructed improvements to facility that provides critical community services
*Lemay Housing Partnership - Increased capacity (staff and funding) for
successful Home Repair Program
*Mid-East Area Agency on Aging - Financed new facility that provides
services to seniors
*Votorans - Funded capital improvements and activities for the Jofferson

Funded capital improvements and activities for the Jefferson Barracks historical district, the VFW, and the American Legion

Helix Fund (resources for plant & life science start-up companies)	1,500,000
Projects Initiated by Port Authority:	
*Acquisition and Removal of Dangerous Properties	1,103,223
*Lemay Park Playground:	189,142
*Lemay Branding and Streetscape Project:	194,201
*Lemay Façade Improvement Program:	100,000
*Lemay Community Center:	35,272
*Community communication and outreach:	48,610
*LemayNow.com website:	9,750
Local Match to Leverage Federal Grants:	
*MET Center Expansion (Wet labs and classrooms for region's workforce training center) (\$1,795,000 federal portion): *Economic Development (Execution of plan to diversify region's economy	449,000
and employment in response to closure of Chrysler plants) (\$1,575,000 federal portion):	97,200
TOTAL FUNDS COMMITTED:	<u>\$10,765,793</u>

*Port Authority has committed lease revenue to retire bonds that will finance the estimated \$14,500,000 cost of the Community Center. The expenditure reflected here is the amount of rent that has been expended to date for preliminary design work.



\$7,039,395

SOURCE: St. Louis County Port Authority

1

Mark Twain Casino

General Manager: Gerry Smriga	City of LaGrange	
104 Pierce Street		
LaGrange, Missouri 63448	Department	2012/2013 Adopted Budget
(573) 655-4770		
	Parks/ Recreation	
Date Licensed: February 1, 2005	Various Park Upgrades	\$50,000.00
Gaming Space: 18,000 Square Feet		
Electronic Gaming Devices: 648	Economic Development	
Table Games: 13	Preparing Infrastructure for Industrial Park	\$450,000.00
(1) Specialty Restaurant		
Meeting Space	Streets	
	Road Maintenance	\$60,000.00
Total Capital Investment in Property since Company	New Vehicles	\$63,500.00
Purchase: \$22,834,768		
Total Capital Investment in Property for	Water	
Fiscal Year: \$1,273,698	New Water Truck	\$35,000.00
Total Employee Compensation: \$5,448,891	New Water Lines	\$45,000.00
Real Estate/Personal Property Tax: \$258,547		
State Sales Tax: \$109,273	Wastewater	
State Withholding Tax on Jackpots: \$238,155	Sewer Line Repairs	\$250,000.00
Federal Withholding Tax on Jackpots: \$425,418		
Charitable Donations: \$20,467	Public Safety	
Total Employment: 233	Upgrade of Police Equipment	\$15,500.00
Minority Employment: 22	Vehicle	\$28,000.00
Female Employment: 131	New Computers and Training Manuals	\$5,000.00
	Upgrade of Fire Equipment	\$39,850.00
	Total	\$1,041,850.00



New Police Vehicles

Improvements Accomplished from Local Gaming Revenues



Backhoe for Public Works Deptartment

SOURCE: City of LaGrange

Equipped Emergency First Responder Unit



St. Jo Frontier Casino

General Manager: Craig Travers 777 Winners Circle St. Joseph, Missouri 64505 (816) 279-5514

Date Licensed: February 1, 2005 Gaming Space: 18,000 Square Feet Electronic Gaming Devices: 566 Table Games: 11 Buffet & (1) Specialty Restaurant Meeting Space

Total Capital Investment in Property since Company Purchase: \$36,712,925
Total Capital Investment in Property for Fiscal Year: \$1,841,527
Total Employee Compensation: \$7,559,565
Real Estate/Personal Property Tax: \$282,530
State Sales Tax: \$169,622
State Withholding Tax on Jackpots: \$155,139
Federal Withholding Tax on Jackpots: \$307,330
Charitable Donations: \$230,751
Total Employment: 24
Female Employment: 145
* Casino closed from 6/28/11 through 9/28/11 due to flooding



Military Museum

Renovation of Historic Museums



Patee House Museum

Improvements Accomplished from Local Gaming Revenues

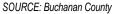
City of St. Joseph

CATEGORY	FY2010/11	FY2011/12
City Sponsored Festivals / Celebrations	\$60,000	\$50,000
ANG "Sound of Speed" Air Show	0	15,000
Downtown Development & Revitalization		,
Downtown Clean-up Program	9,700	9,700
Downtown Revitalization DREAM Initiative	5,000	0
Downtown Partnership Contract	24,500	24,500
Allied Arts Contribution	25,000	25,000
Infrastructure		
Renovations at Heritage Softball Park	13,000	0
Living History Preserve Project	880	0
Civic Facilities Repairs	75,300	6,200
Phil Welsh Stadium Renovations	65,000	0
Projects for Better Historic Preservation &		
Property Maintenance Activity	64,950	56,789
Economic Development		
Professional Services - Outside Legal Issues	144,300	138,285
C of C - Economic Development Contract	165,000	165,000
Community Alliance Partnership	12,000	12,000
Industrial Life Science Institute	20,000	25,000
Ferguson Group	6,875	11,458
MO-KAN	25,000	25,000
Prof Services-City initiated Downtown TIF proj.	2,727	1,916
Equipment		
Outdoor Warning Siren Replacements	37,768	40,303
Public Safety equipment (vests, radios, vehicle)	0	36,299
Replacement vehicle for building inspections	0	21,000
Specialized software (Police, 911)	0	11,369
Other		
Public Awareness/Education	50,000	33,244
City's Rosecrans Airport-Operations Support	60,000	60,000
City's Parking Maintenance-Operations Support	6,500	6,500
City's Nature Center-Operations Support	50,000	50,000
Military Museum - Donation for Roof Repair	10,000	0
Social Welfare Board - Supplemental Contribution	0	20,000
St. Joseph Youth Alliance - Program Contribution	0	14,000
Patee House Museum-Grant match for window replacements	0	10,000
Boy Scouts of America	2,500	0
State Legislative Lobbyist	9,900	9,900
Total Expenditures	\$945,900	\$878,463

SOURCE: City of St. Joseph

Buchanan County

	2010 ACTUAL EXPENDITURES	2011 ACTUAL EXPENDITURES	2012 BUDGET
APPROPRIATIONS:			
Health and Welfare			
Social Welfare Board	306,250.01	183,750.03	245,000.00
Health Department	95,007.24	63,338.16	65,124.15
Public Services			
Extension Council	92,900.04	46,450.02	92,906.00
Soil & Water Conserv.	5,000.00	0.00	5,000.00
General Accounts			
Community Support	51,200.00	0.00	0.00
Public Defender Lease	43,928.47	39,274.74	47,500.00
General Expenses	0.00	2,145.83	95,141.18
Tower Expenses	307,849.23	203,094.23	310,000.00
Professional Services	72,224.92	65,923.61	80,000.00
General Fund Admin Fee	270,000.00	220,000.00	249,605.85
TOTAL	1,244,359.91	823,976.62	1,190,277.18





St. Joseph Frontier Casino dosed 628/11 through 9/28/11 due to flooding.
 Figures reflect the current property investments since company purchase as reported to MGC.
 50% of Admission Fees go to the State, with the remaining 50% to the Local Home Dock.
 90% of Gaming Taxes go to the State, with the remaining 10% to the Local Home Dock.
 The figures published in this report are subject to adjustment.

GRAND TOTALS	River City Casino	Lumiere Place	Mark Twain Casino	Isle of Capri Boonville	Harrah's Maryland Heights	A meristar Casino Kansas City	Isle of Capri Kansas City	Lady Luck of Caruthersville	Harrah's North Kansas City	St. Jo Frontier Casino (1)	Argosy Riverside Casino	Ameristar Casino St. Charles	CASINO / LOCATION
ALS	_	ICe	asino				nsas City	_					
	01-Mar-10	19-Dec-07	25-Jul-01	06-Dec-01	11-Mar-97	16-Jan-97	18-Oct-96	27-Apr-95	22-Sep-94	24-Jun-94	22-Jun-94	27-May-94	LOCATION OPENING DATE
51,634,580	6,450,372	5,909,718	1,160,869	2,205,217	6,802,154	6,913,828	3,140,320	954,519	4,750,197	981,116	4,793,671	7,572,599	ADMISSIONS
\$ 103,269,160	\$ 12,900,744	\$ 11,819,436	\$ 2,321,738	\$ 4,410,434	\$ 13,604,308	\$ 13,827,656	\$ 6,280,640	\$ 1,909,038	\$ 9,500,394	\$ 1,962,232	\$ 9,587,342	\$ 15,145,198	admission Fees (a)
\$ 1,795,206,631	\$ 203,706,480	\$ 169,180,336	\$ 39,054,487	\$ 84,174,899	\$ 272,329,236	\$ 230,297,270	\$ 86,009,095	\$ 35,433,154	\$ 190,017,058	\$ 31,718,945	\$ 178,832,172	\$ 274,453,498	ADJUSTED Gross Receipts
\$ 376,993,392	\$ 42,778,361	\$ 35,527,871	\$ 8,201,442	\$ 17,676,729	\$ 57,189,140	\$ 48,362,427	\$ 18,061,910	\$ 7,440,962	\$ 39,903,582	\$ 6,660,979	\$ 37,554,756	\$ 57,635,234	GAMING Tax (b)
\$ 3,650,375,013	\$ 358,078,608	\$ 572,287,421	2 \$ 22,834,768	\$ 102,641,000	\$ 546,994,873	\$ 421,555,279	\$ 101,483,714	\$ 55,153,339	2 \$ 417,750,628	\$ 36,712,925	\$ 238,619,011	\$ 776,263,447	ESTIMATED Capital Investment *
9,631	965	1,290	233	491	1,255	1,153	425	311	973	266	826	1,443	EMPLOYEES
523	61	67	13	19	80	71	20	14	62	11	ಜ	72	TABLE GAMES N
18,524	2,024	2,002	648	991	2,180	2,638	1,068	599	1,522	566	1,674	2,612	SLOT MACHINES
811,000	90,000	75,000	18,000	28,000	120,000	140,000	45,300	21,400	63,300	18,000	62,000	130,000	GAMING Space (Sq.FT)
100%	12.49%	11.45%	2.25%	4.27%	13.17%	13.39%	6.08%	1.85%	9.20%	1.90%	9.28%	14.67%	ADMISSION FEES PERCENTAGE OF STATE TOTAL
100%	11.35%	9.42%	2.18%	4.69%	15.17%	12.83%	4.79%	1.97%	10.58%	1.77%	9.96%	15.29%	GAMING TAX PERCENTAGE OF STATE TOTAL
\$ 335,983,358	\$ 30,868,202	\$ 41,290,982	\$ 5,448,891	\$ 13,769,000	\$ 45,216,774 \$	\$ 41,026,505	\$ 18,940,196	\$ 9,645,027	\$ 37,618,049	\$ 7,559,565	\$ 35,085,385	\$ 49,514,782	Total Employee Compensation
\$ 42,629,661	\$ 8,717,763	\$7,339,617	\$ 258,547	\$ 573,000	8,103,028	\$ 4,464,863	\$ 465,932	\$ 309,779	\$ 2,456,213	\$ 282,530	\$ 2,917,368	\$ 6,741,021	Real Estate Property Tax
\$ 9,974,509	\$ 567,794	\$ 1,415,096	\$ 109,273	\$ 356,000	\$ 1,189,043	\$ 1,542,839	\$ 419,060	\$ 173,040	\$ 982,468	\$ 169,622	\$ 1,154,604	\$ 1,895,670	State Sales Tax
\$ 1,728,077	\$ 28,953	\$ 280,764	\$ 20,467	\$ 40,000	\$ 49,637	\$ 98,373	\$ 53,359	\$ 117,957	\$ 473,071	\$ 230,751	\$ 187,708	\$ 147,037	Charitable Donations
1,728,077 \$ 16,281,280	\$ 4,808,701	\$ -	\$ -	\$ -	\$ -	\$ 140,000	\$ 3,157,976	\$.	\$ 3,786,647	\$	\$ 4,387,956	\$	City Lease Payments
3,633	387	729	22	42	526	436	204	101	320	24	342	500	Minority Employees
290	7 37	9 59		(1)	6 42	3 40	4 20	13	23		2 18) 29	Minority Salaried Positions
4,554	7 385	9 605	2 131	5 259	2 580	0 545	0 199	3 173	3 426	2 145	8 439	9 667	Female Employment
621	53	81	18	43	72	84	36	25	70	17	42	80	Female Salaried Employees

Fiscal Year 2012 Project Summary

